Advanced stochastic optimization modeling of the waterenergy-food nexus for robust energy and agricultural development: Coal mining industry in Shanxi province, China

Junlian Gao², Cuigin Sun², Xu Xiangyang², Gui-Ying, Yuri Ermoliev¹, Tatiana Ermolieva¹, Arkadii Kryazhimskii¹, Aline Mosnier¹, Elena Rovenskaya¹

Water-energy-food security modeling under competition for and scarcity and uncertainty

of natural resources

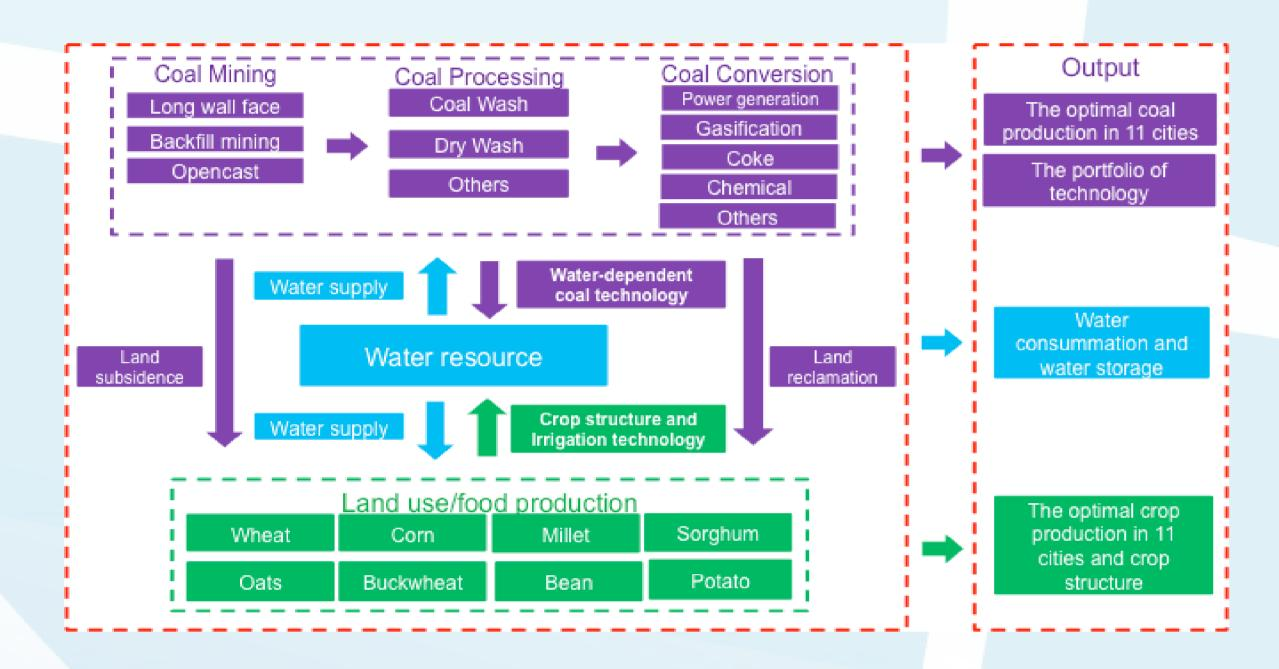
• The model is able to carry out an integrated systems analysis of interdependent energy-

Energy consumption structure in 2012, China

Energy consumption Structure in 2012

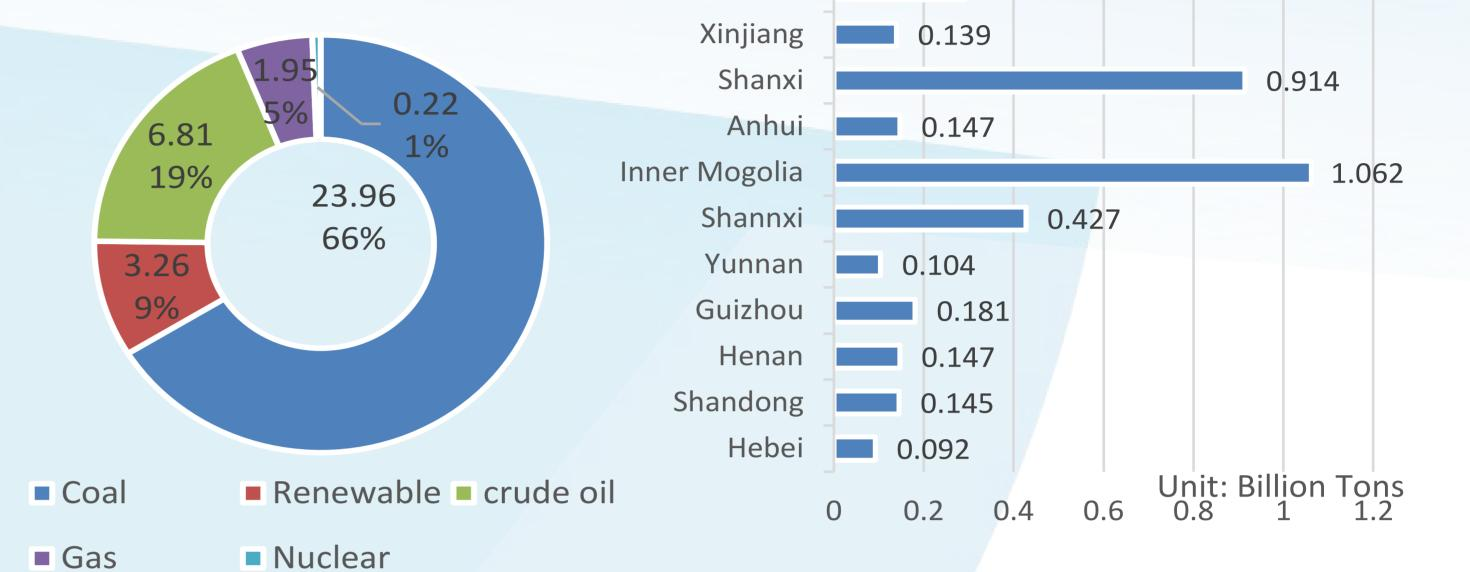
Coal Production in 2012 0.292

- food-water-environmental systems under security targets while accounting for the competition to those systems posed by restricted natural resources under inherent uncertainties and systemic risks.
- The case study focuses on developments of coal industry and agricultural production in Shanxi province of China.



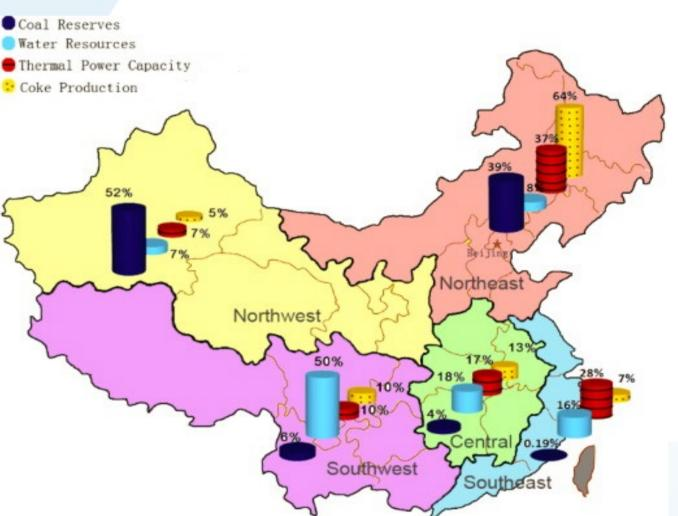
Problems associated with coal mining

Land damage: nearly 95% of coal production come from underground mining, and every mined Mt of coal has been estimated to result in 20 ha of subsiding land. Over the last 20 years the amount of farmland destroyed by coal mining has reached 692 thousand



Water scarcity?

- In China, there is a huge mismatch between water resources and coal reserves. 53% of China's coal reserves locate in water scarce regions and 30% are in water stressed regions.
- Water shortage may become more prevalent and severe due to changing precipitation patterns from climate changes, for example, in such provinces as Shanxi, Inner Mongolia, which already have high water scarcity risk.



- hectares.
- Uncertain provision and high demand for water: Coal-based industries mining, washing, chemical production and power generation - are all extremely water-intensive, which introduces competition between coal production sector and other sectors.
- Water scarcity: In China average water resources are only about 1.7 thousand m³ per capita, barely above the United Nations' water scarcity index.
- SO₂ emissions: The high sulfur content of most of the Chinese coal produces high level of sulfur dioxide (SO_2) emission, especially from coal burning power plants.
- CO_2 emissions: Coal consumption was responsible for three quarters of China's CO_2 emissions from fossil-fuel combustion in 2012.

Policies addressing the problems

- It is being considered to impose an absolute cap on the greenhouse gas emissions from 2016, which means that the power plants will have to undertake more efforts towards emissions reduction.
- At the end of 2013, the Ministry of Water Resource (MWR) announced the plan of water for coal, which pertains to control the total water use by coal bases and power generation.
- The National Energy Agency announced a notice on the coal-to-oil and coal-to-gas projects, according to which the approval and ratification of the projects is possible only after detailed analysis of water resource availability and water demand of other water users, i.e., agriculture, households, industries, etc. New projects are implemented only if they do not compete for water with other economic activities in the region.
- In the beginning of 2014, the Government stressed the priority to improve rural livelihood and emphasized the target of minimum farmland in order to provide safe domestic grain

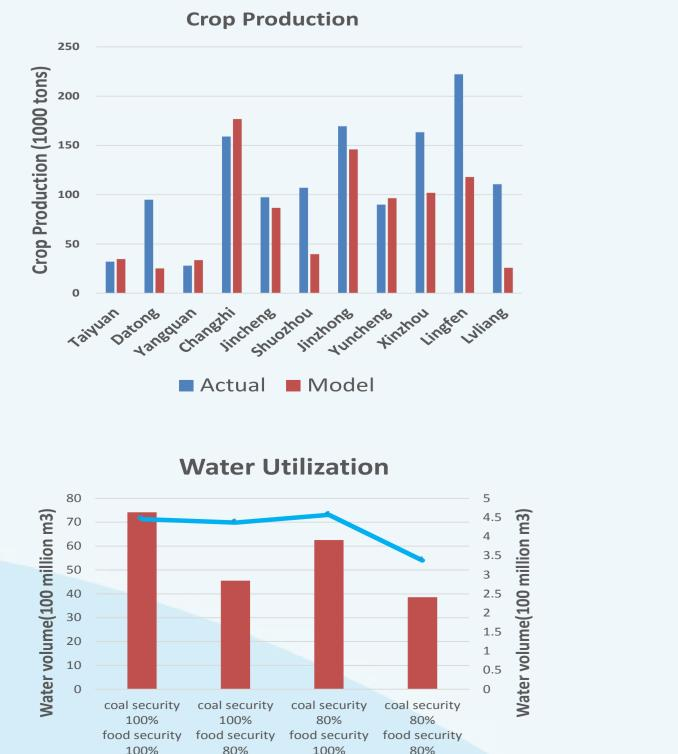
Robust water, energy, and food provision: water and grain storages, grain trading

- Some of policies regarding the negative impact from coal industry failed to address the issues in a systems analysis approach. This model allows a systemic way to deal with the development of coal industry under the energy, water, and food security interdependencies.
- The model is a stochastic two-stage optimization, which runs at different resolutions, e.g., coal mines, counties, prefectures, regions, the resolution depends on the availability of data. In this work the model is applied at resolution of prefectural level cities in Shanxi province.
- The model accounts for various coal mining, processing and conversion technologies, as well as for various types of crops in locations within the region. We consider existing technologies and those, which are only at the beginning of implementation or even in the research stage (e.g. various carbon capturing technologies). Import and export are included as a type of technology.
- The model permits spatially detailed analysis of sustainable coal and agricultural production expansion at locations (under competition for and uncertainty of natural resources) consistently with available national, sub-national, regional trends of energy and agriculture (land) demand calculated e.g., by MESSAGE and GLOBIOM models.

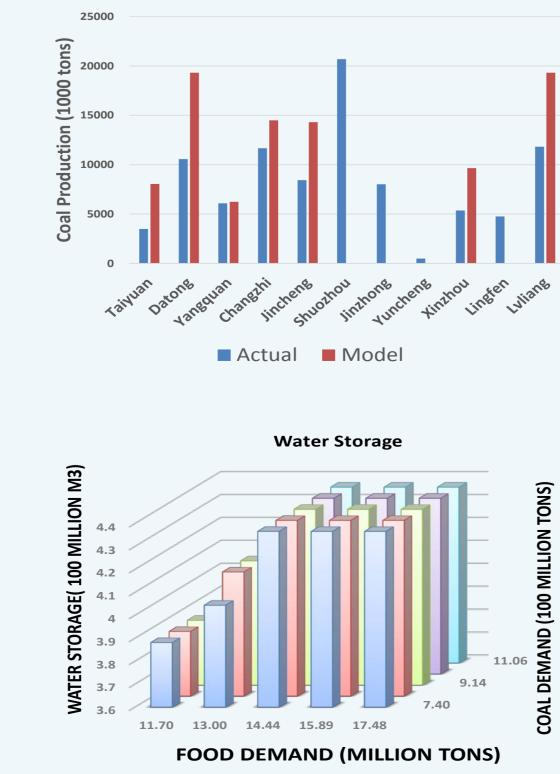
Lvliang: 120,000,000

Unit: Tons

production, i.e., ensure food security.



Total Water use _____Total storage



Coal Production

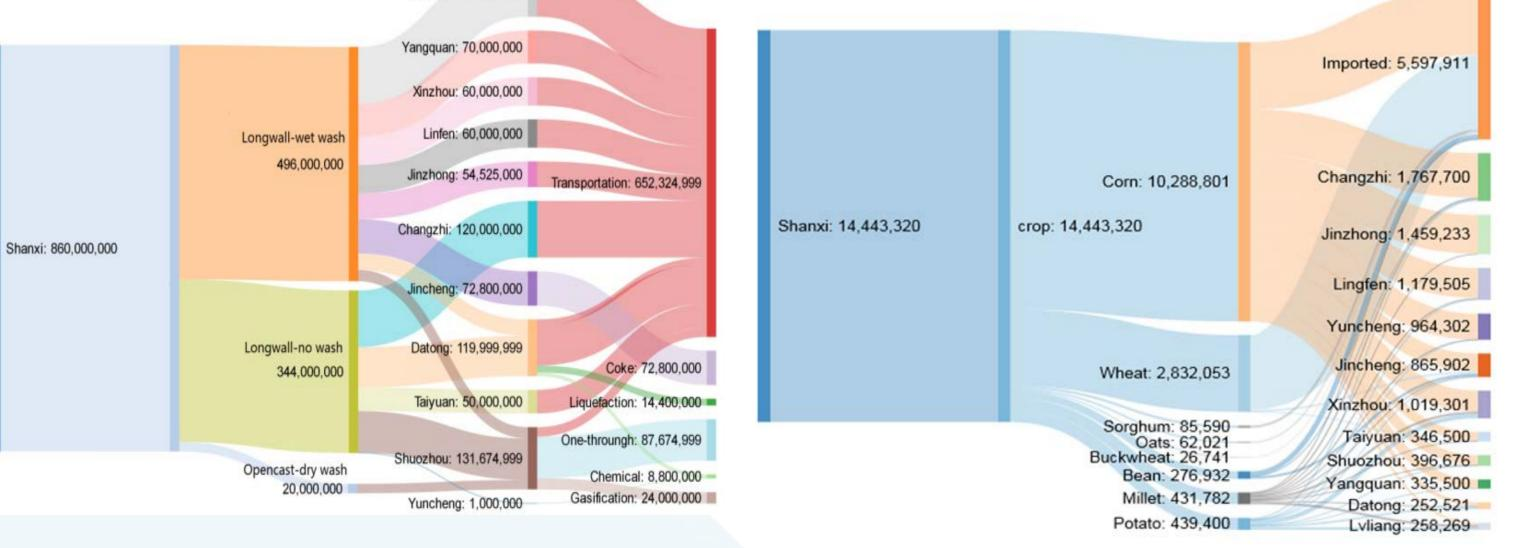


Figure: Robust production allocation: coal and agricultural industry

Reference: Xiangyang, X, GAO, J, CAO J, Ermoliev Y, Ermolieva T, Kryazhimskii A, Rovenskaya E (2015) Systems analysis of coal production and energy-water-food security in China. Cybernetics and Systems Analysis, 51(3):370-377.

The research is conducted jointly by ¹ IIASA and ²Center for Resources and Environmental Policy Research, School of Management, China University of Mining and Technology, Beijing, China. The work is supported by The Humanities and Social Sciences Research Program of Ministry of Education of the People's Republic of China, No.12YJA63016, NSFC (No.70941035) with contribution from the IIASA- NASU (National Academy of Sciences of Ukraine) project on integrated modeling for food-water-energy-environmental security management.