

Tel: +43 2236 807 342 Fax: +43 2236 71313 E-mail: publications@iiasa.ac.at Web: www.iiasa.ac.at

Interim Report

IR-10-037

Local stabilization and network synchronization: The case of stationary regimes

Stefano Fasani (stefano.fasani@mail.polimi.it) SergioRinaldi (rinaldi@elet.polimi.it)

Approved by

Ulf Dieckmann Program Leader, EEP July 2011

Contents

Abstract	
Introduction	1
Network synchronization and master stability	2
Stabilizing factors enhance synchronization	4
Theorem 1	5
Theorem 2	6
Examples	7
Example 1 (antagonism and fanaticism)	7
Example 2 (competition)	8
Example 3 (harvesting)	9
Example 4 (mutualism)	10
Example 5 (pest control)	12
Example 6 (electrical circuit)	
Concluding remarks	
Acknowledgements	
References	

LOCAL STABILIZATION AND NETWORK SYNCHRONIZATION: THE CASE OF STATIONARY REGIMES

Stefano Fasani

DEI, Politecnico di Milano, Milano, Italy

Sergio Rinaldi

DEI, Politecnico di Milano, Milano, Italy and EEP, International Institute for Applied Systems Analysis Laxenburg, Austria

(Communicated by Stefano Boccaletti)

ABSTRACT. Relationships between local stability and synchronization in networks of identical dynamical systems are established through the Master Stability Function approach. First, it is shown that stable equilibria of the local dynamics correspond to stable stationary synchronous regimes of the entire network if the coupling among the systems is sufficiently weak or balanced (in other words, stationary synchronous regimes can be unstable only if the coupling is sufficiently large and unbalanced). Then, it is shown that [de]stabilizing factors at local scale are [de]synchronizing at global scale again if the coupling is sufficiently weak or balanced. These results allow one to transfer, with almost no effort, what is known for simple prototypical models in biology and engineering to complex networks composed of these models. This is shown through a series of applications ranging from networks of electrical circuits to various problems in ecology and sociology involving migrations of plants, animal and human populations.

1. **Introduction.** We focus in this paper on the relationships between local stability and synchronization in networks of identical dynamical systems. No constraints are imposed on the topology of the networks and on the dimension and dynamics of the systems. By contrast, the interactions among the systems are assumed to be linear and symmetric not only because this simplifies the analysis but also because this is the case of interest in many applications of population dynamics where the interactions among the systems represent migration flows among various regions or patches.

In such networks complete synchronization is always possible because if all systems are in the same initial state, then all natural interactions are fully balanced and all systems remain synchronous forever since they are governed by the same equations. This implies that the network can remain forever in a synchronous regime where all systems evolve on the same local attractor, repellor, or saddle, as if they

²⁰⁰⁰ Mathematics Subject Classification. Primary: 37B25, 92B05, 92D25; Secondary: 34A34, 37C75, 92D40.

Key words and phrases. Dynamical Systems, Networks, Synchronization, Stabilizing Factors, Synchronizing Factors, Population Dynamics, Master Stability Function.

were in isolation. However it is not guaranteed that these synchronous regimes are stable. In fact even when all systems are evolving on the same attractor a small perturbation of the state of one or more systems can give rise to a transient that brings the network toward a completely different regime. For example, in-phase synchronous mechanical or electrical oscillators can lose their synchrony after a small perturbation and end up into a chaotic regime or into a periodic but out-of-phase regime ([1], [2]).

Various methods exist for the analysis of the stability of the synchronous regimes, but two of them are particularly effective. The first, known as Master Stability Function (MSF) approach [3], is, for generic networks, a necessary and sufficient condition for local stability, while the second, known as Connection Graph Method [4], is based on Liapunov functions and is a sufficient condition for global stability. Here we use the MSF approach that can be applied to all possible synchronous regimes (stationary, periodic, quasi-periodic, and chaotic).

The aim of the paper is to establish a bridge between the local dynamics of the systems and the rate of convergence toward synchronous regimes. This is conceptually important but also very useful because the dynamics of many simple prototypical models in biology and engineering are already well understood while almost nothing is known on the synchrony of networks composed of these models. More precisely, we show that the factors stabilizing [destabilizing] local attractors accelerate [delay] the convergence to synchronous regimes. In other words, we show that stabilizing [destabilizing] factors at the local scale have the property of enhancing [attenuating] synchrony at the global scale. This sort of principle, that can be shortly stated by saying that "[de]stabilizing factors are [de]synchronizing", is valid for weak coupling but holds true also for large couplings provided all state variables have roughly the same weight in forming the interactions among the systems. Most likely the principle is valid for any type of attractor (equilibria, limit cycles, tori, and strange attractors) but, in any case, its proof is rather different in each case because there is not a unique way of defining what is a stabilizing factor for each kind of attractor. For this reason we consider in this paper only the case of stationary synchronous regimes where all systems are exactly at (or close to) the same stable equilibrium, while the extension of the principle for the other synchronous regimes will be discussed elsewhere.

The paper is organized as follows. In the next section we define the class of networks we consider and recall the basic features of the MSF approach. Then, in the third section we derive the principle "[de]stabilizing factors are [de]synchronizing" and in the fourth one we prove its usefulness through the analysis of six problems taken from biology, engineering, and sociology. The value and limitations of the principle, as well as some open problems, are shortly discussed in the last section.

2. Network synchronization and master stability

function. The networks we consider in this paper are composed of N identical and linearly interacting systems. Each system i (i = 1, 2, ..., N) has n state variables which are the components of a n-dimensional vector $x^{(i)}$. The network is described by

$$\dot{x}^{(i)}(t) = f(x^{(i)}(t)) + d\sum_{j \in S_i} H\left(x^{(j)}(t) - x^{(i)}(t)\right), \qquad i = 1, 2, \dots, N$$
 (1)

where $\dot{x}^{(i)}(t) = f(x^{(i)}(t))$ is the local model, namely the equation governing the dynamics of an isolated system; S_i is the set of systems directly connected to system i (i.e. the neighborhood of i); d is the coupling strength; and $H = diag[h_1, h_2, \ldots, h_n]$ (with $h_l \geq 0$ for all l, and $\sum_{l=1}^{n} h_l = 1$) is the coupling profile, i.e. a constant diagonal matrix specifying the relative weights of the state variables in the interaction term. This form of the matrix H is the one which is most frequently used in population dynamics ([5], [6], [7], [8]). More complex H matrices could be considered but the analysis would become more difficult.

Solutions of (1) characterized by

$$x^{(1)}(t) = x^{(2)}(t) = \dots = x^{(N)}(t) \quad \forall t$$
 (2)

are called synchronous solutions. As a matter of fact, when (2) holds at time t = 0, all the interactions $dH(x^{(j)}(t) - x^{(i)}(t))$ in (1) vanish for all t, and the dynamics of each system is simply governed by $\dot{x}(t) = f(x(t))$. Notice that this is possible thanks to the assumption that all systems are identical. When (2) holds, the trajectory of system (1) is confined to a n-dimensional linear manifold Ω called synchrony manifold. It is of utmost importance to assess whether the synchronous solution (2) is stable, i.e. whether system (1) converges to (2) from any nearby initial state (local synchronization) or from any state (global synchronization).

Through straigthforward manipulations, equation (1) can be rewritten as

$$\dot{x}^{(i)}(t) = f(x^{(i)}(t)) - d\sum_{j=1}^{N} g_{ij} H x^{(j)}(t), \qquad i = 1, 2, \dots, N$$

where the $N \times N$ connectivity matrix $G = [g_{ij}]$ describes the topology of the network. More precisely, for $i \neq j$, $g_{ij} = g_{ji} = -1$ if systems i, j are directly connected and $g_{ij} = g_{ji} = 0$ otherwise, whereas $g_{ii} = -\sum_{j \neq i} g_{ij}$ is the degree of system i, i.e. the number of systems directly connected with i. To avoid degeneracies, we assume that any pair of systems is connected either directly or through a chain of systems. Thus G is a real, symmetric and irreducible matrix ([1], [9]). In addition, all off-diagonal elements are non-positive, and each row has zero-sum. As a consequence, the eigenvalues μ_i of G are real and

$$0 = \mu_1 < \mu_2 \le \mu_3 \le \ldots \le \mu_N.$$

Given a network, i.e. a connectivity matrix G, the local stability of the synchrony manifold Ω can be ascertained by looking at the evolution of the differences $(x^{(i)}(t) - x^{(1)}(t))$, i = 2, 3, ..., N, which are described, after negleting the higher-order terms in the Taylor expansion, by a $(n \times (N-1))$ -dimensional linear system with time varying Jacobian matrix given by

$$J = \begin{bmatrix} \frac{\partial f}{\partial x} - d(g_{22} - g_{12})H & \cdots & -d(g_{2N} - g_{1N})H \\ \vdots & \ddots & \vdots \\ -d(g_{N2} - g_{12})H & \cdots & \frac{\partial f}{\partial x} - d(g_{NN} - g_{1N})H \end{bmatrix}$$

Through a suitable change of coordinates based on the eigenvectors of the matrix G, it can be shown [3],[6] that this Jacobian matrix is equivalent to a block-diagonal matrix with matrices $[(\partial f/\partial x) - d\mu_i H]$, i = 2, 3, ..., N, on the diagonal. Such matrices describe the dynamics of the network close to the synchrony manifold. Thus, if the largest Liapunov exponents of these matrices, denoted by $L_{[(\partial f/\partial x)-d\mu_i H]}$, are negative, i.e.

$$L_{[(\partial f/\partial x) - d\mu_i H]} < 0, \qquad i = 2, 3, \dots, N$$
(3)

then the synchronous solution (2) is locally stable.

Conditions (3) can easily be checked by using any standard algorithm [10] for the computation of the largest Liapunov exponent of each time varying matrix

$$\left[\frac{\partial f}{\partial x} - \mu_i dH\right], \qquad i = 2, 3, \dots, N$$

where $\partial f/\partial x$ is evaluated along a solution of $\dot{x} = f(x)$. These matrices depend upon the local model f, the coupling profile H, and the product $\mu_i d$. Given f and H, one can therefore consider the parameterized family of $n \times n$ matrices

$$A = \left[\frac{\partial f}{\partial x} - \varepsilon H\right] \tag{4}$$

with $\varepsilon > 0$, and denote by $L(\varepsilon)$ the largest Liapunov exponent of each element of the family. The function $L(\varepsilon)$ is known as *Master Stability Function* (MSF) [3] and is very useful for discussing the impact of the local characteristics on the synchronization of the network.

In particular, if $(\underline{\varepsilon}, \overline{\varepsilon})$ is an interval where $L(\varepsilon) < 0$ and

$$\frac{\mu_N}{\mu_2} < \frac{\overline{\varepsilon}}{\varepsilon} \tag{5}$$

the synchronous solution is stable for

$$\frac{1}{\mu_2}\underline{\varepsilon} < d < \frac{1}{\mu_N}\overline{\varepsilon}$$

i.e. synchrony can be obtained for suitable values of the coupling strength. It is worth noticing that (5) is always satisfied in fully connected networks, because in that case all positive eigenvalues of G coincide.

The most interesting synchronous solutions one can study with the MSF approach are those in which $x^{(i)}(t)$ in (2) is an attractor of the isolated system $\dot{x} = f(x)$. In such cases, the negativity of $L(\varepsilon)$ reveals that after any small perturbation the network returns to the synchronous solution at the exponential rate $exp(L(\varepsilon)t)$. Thus, lower (negative) values of $L(\varepsilon)$ imply a faster convergence to the synchronous regime.

3. Stabilizing factors enhance synchronization. From now on we limit the discussion to networks in stationary synchronous regimes, namely to networks in which all systems are at the same equilibrium \overline{x} , satisfying $f(\overline{x}) = 0$. The MSF approach is particularly simple in this case because the matrix A in (4) is time-invariant and $L(\varepsilon)$ is nothing but the real part of the dominant eigenvalue of A. Moreover, we restrict our attention to hyperbolic stable equilibria \overline{x} , i.e. we assume that the Jacobian matrix $(\partial f/\partial x)_{\overline{x}}$ has eigenvalues with negative real part and denote with λ the real part of the dominant eigenvalue.

Under these assumptions, for small values of ε the eigenvalues of A are close to the eigenvalues of $(\partial f/\partial x)_{\overline{x}}$ so that $L(\varepsilon)$ is close to λ , and hence $L(\varepsilon) < 0$. By contrast, for large values of ε , if $h_i \neq 0 \quad \forall i$, i.e. if all state variables appear in the interaction term, the eigenvalues of A are close to $-h_i\varepsilon$ so that $L(\varepsilon)$ is approximately equal to $-(min_i(h_i)\varepsilon)$ and hence $L(\varepsilon) < 0$. Finally, if the coupling profile is sufficiently balanced, i.e. if the weights h_i of the state variables in the interaction term are roughly equal to 1/n, then the eigenvalues of A are approximately equal to the eigenvalues of $(\partial f/\partial x)_{\overline{x}}$ shifted to the left of an amount ε/n , so that $L(\varepsilon) \cong \lambda - \varepsilon/n$,

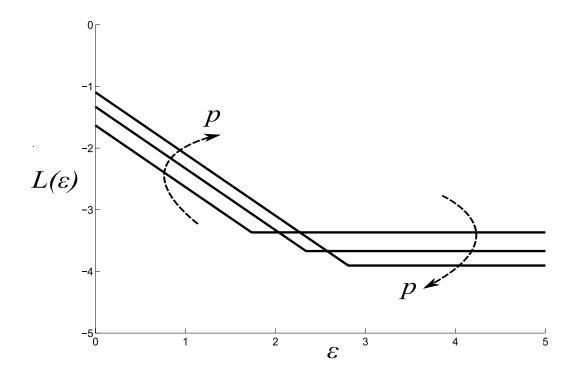


FIGURE 1. Example of a non decreasing MSF for three different coupling profiles (h = 0, 0.1 and 0.2). See text for details.

and hence $L(\varepsilon)$ is negative for all ε (recall that $\lambda < 0$) and decays linearly with ε . All we said is summarized by the following obvious result.

Theorem 3.1. If \overline{x} is a stable hyperbolic equilibrium of $\dot{x} = f(x)$ (i.e. the Jacobian matrix $(\partial f/\partial x)_{\overline{x}}$ has a dominant eigenvalue with negative real part $(\lambda < 0)$), then the MSF $L(\varepsilon)$ is

- i) negative for small values of ε
- ii) negative for large values of ε if all state variables influence the interaction $(h_i \neq 0 \quad \forall i)$
- iii) negative for all values of ε and decreasing linearly with ε if the weights of the state variables in the interaction term are balanced $(h_i = 1/n \quad \forall i)$.

Point i) of Theorem 3.1 says that any stable equilibrium \overline{x} of the isolated system $\dot{x} = f(x)$ is associated to a stable synchronous stationary regime in the network if the coupling strength is sufficiently small. Although point iii) suggests that $L(\varepsilon)$ decreases with ε , i.e. that coupling strength reinforces synchronization, this is not always true as shown in Figure 1 which reports the MSF $L(\varepsilon, h)$ for three small values of h in the case

$$\left(\frac{\partial f}{\partial x}\right)_{\overline{x}} = \begin{bmatrix} 3 & -4 \\ 4 & -5 \end{bmatrix} \qquad H = \begin{bmatrix} h & 0 \\ 0 & 1 - h \end{bmatrix}$$

Figure 1 actually points out that the stationary synchronous regime can become unstable when the coupling strength is sufficiently increased. This is a well known phenomenon often called Turing instability ([11], [12], [13]) in the context of PDE models, where the change of sign of the MSF is associated with the loss of stability of the constant and uniform solution of the PDE and with the emergence of spatio-temporal patterns including standing, traveling, and spiral waves [14].

Let us now consider systems with dynamics depending continuously upon a parameter p, i.e. $\dot{x} = f(x, p)$, so that the equilibrium \overline{x} is a function of p and assume

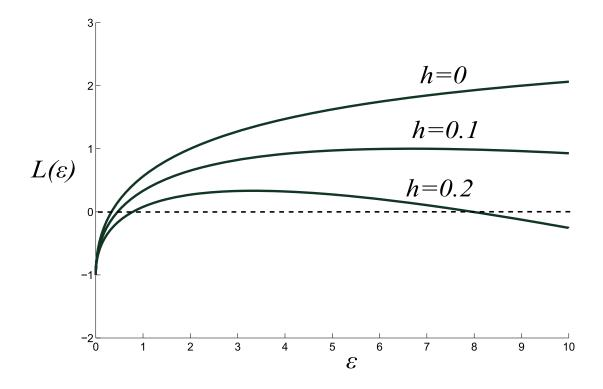


FIGURE 2. Example of a stabilizing factor which is desynchronizing at high coupling strengths. The curves are plotted for p = 0.1, 0.6 and 1. See text for details.

that the equilibrium $\overline{x}(p)$ does not bifurcate in a given parameter range and therefore remains hyperbolic. Under this assumption, we can identify the subintervals where p is a stabilizing factor, as those where $\partial \lambda/\partial p < 0$, while in the remaining subintervals the parameter is a destabilizing factor because $\partial \lambda/\partial p > 0$. The sense of this definition is that any small increase of a stabilizing[destabilizing] factor p, accelerates[delays] the convergence toward the equilibrium $\overline{x}(p)$ in the isolated system $\dot{x} = f(x,p)$ (recall that in the vicinity of the equilibrium the convergence is described by the exponential function $exp(\lambda t)$). In order to avoid possible misunderstandings it is important to notice that when an isolated system has multiple stable equilibria a parameter can be stabilizing for some of them and destabilizing for the others.

Since the parameter p has also an influence on the MSF it is natural to define as synchronizing[desynchronizing] factors those for which $\partial L/\partial p < 0$ [$\partial L/\partial p > 0$]. Thus, a parameter p is a synchronizing[desynchronizing] factor if a small increase of p accelerates[delays] the convergence of the network toward the synchronous stationary regime. In conclusion, stabilizing[destabilizing] factors accelerate[delay] the dynamics at local scale while synchronizing[desynchronizing] factors accelerate[delay] the dynamics at global scale. Of course, one would expect that accelerations[delays] of the local dynamics imply accelerations[delays] of the global dynamics and, indeed, this turns out to be the case under relatively weak assumptions specified in the following theorem.

Theorem 3.2. ([de]stabilizing factors are [de]synchronizing) If $\overline{x}(p)$ is a stable hyperbolic equilibrium of $\dot{x} = f(x,p)$ (i.e. the Jacobian matrix $(\partial f/\partial x)_{\overline{x}}$ has a dominant eigenvalue with negative real part $(\lambda(p) < 0)$), then if p is a stabilizing[destabilizing] factor (i.e. $\partial \lambda/\partial p < 0$ [> 0]) then p is a synchronizing [desynchronizing] factor for ε sufficiently small (i.e. for low coupling strength) and for any ε if the coupling profile is almost balanced (i.e. if $h_i \cong 1/n \quad \forall i$).

Proof. If p is increased of a small amount Δp , then $\lambda(p)$ varies of an amount approximately equal to $(\partial \lambda/\partial p)\Delta p$. But for small ε , $L(\varepsilon,p)$ is in a ε -neighborhood of $\lambda(p)$, while $L(\varepsilon,p+\Delta p)\cong L(\varepsilon,p)+(\partial L/\partial p)\Delta p$ is in a ε -neighborhood of $\lambda(p+\Delta p)$. Since for ε sufficiently small the two neighborhoods have no point in common, $\partial L/\partial p$ and $\partial \lambda/\partial p$ have the same sign. Moreover, if the coupling profile is perfectly balanced $(h_i=1/n \ \forall i)$, then the eigenvalues of A in (4) are the eigenvalues of $(\partial f/\partial x)_{\overline{x}}$ shifted to the left of an amount 1/n. Thus, the eigenvalues of A vary with respect to p exactly as the eigenvalues of $(\partial f/\partial x)_{\overline{x}}$. By continuity, one can conclude that $(\partial L/\partial p)$ is approximately equal to $(\partial \lambda/\partial p)$ if the coupling profile is almost balanced.

Theorem 3.2 suggests that stabilizing factors might be desynchronizing for high coupling strengths when some of the state variables are dominant in the interaction term. Figure 2 shows this possibility for a system with

$$\left(\frac{\partial f}{\partial x}\right)_{\overline{x}} = \begin{bmatrix} -2 + exp(-p) & 0\\ 0 & -3 - exp(-p) \end{bmatrix} \qquad H = \begin{bmatrix} 1 & 0\\ 0 & 0 \end{bmatrix}$$

in which p is stabilizing but not synchronizing for large values of ε .

- 4. **Examples.** We show in this section how Theorem 3.2 can be effectively applied to detect the role that some parameters have on the dynamics of the entire network when their influence on the local dynamics is known. One example is taken from electrical engineering, while the others refer to plant, animal, and human populations migrating among various regions. In two examples out of six the coupling is small, while in the remaining ones it is balanced. We anticipate that in most cases the principle "[de]stabilizing factors are [de]synchronizing" holds true even when it is not guaranteed by Theorem 3.2, i.e. when the coupling is large and unbalanced.
- 4.1. Example 1 (antagonism and fanaticism). Increased human migratory flows among various regions in the world have stressed the interest in the role played by migration on the evolution of antagonistic cultures. Particularly considerable, in this context, is the case of cultures characterized by some degree of fanaticism, that in extreme cases can give rise to religious wars and terrorism. Some of these cultures are supported by groups of fanatics that would smoothly go extinct if they would not have opportunities to fight against each other. Actually, stronger are the opponents of group i and higher is the recruitment of new members in the i-th group. A naïve model that captures this perverse mechanism of interaction among two groups of dimension x_1 and x_2 in a given country is the following

$$\dot{x}_1 = -\alpha_1 x_1 + \beta_2 x_2
\dot{x}_2 = \beta_1 x_1 - \alpha_2 x_2$$
(6)

where $exp(-\alpha_i t)$ is the rate at which the *i*-th group decays in the absence of opponents and β_i is a measure of the fear for group *i*. Model (6) is linear, and has a unique equilibrium \overline{x} , namely the origin (absence of fanaticism). The corresponding Jacobian matrix

 $\left(\frac{\partial f}{\partial x}\right)_{\overline{x}} = \begin{bmatrix} -\alpha_1 & \beta_2 \\ \beta_1 & -\alpha_2 \end{bmatrix}$

is stable if and only if $\alpha_1\alpha_2 > \beta_1\beta_2$: thus the product of the fears $\beta = \beta_1\beta_2$ is a destabilizing factor. Under the assumption that the migration rates of the two groups are the same, we can immediately deduce from Theorem 3.2 that β is a desynchronizing factor, i.e. the convergence to the state of no fanaticism in any network of connected countries is slower if the fears are higher.

It is interesting to note that the same result holds true even if the coupling profile is not balanced. In fact the matrix A given by (4), namely

$$A = \begin{bmatrix} \frac{\partial f}{\partial x} - \varepsilon H \end{bmatrix} = \begin{bmatrix} -\alpha_1 - \varepsilon h & \beta_2 \\ \beta_1 & -\alpha_2 - \varepsilon (1 - h) \end{bmatrix}$$

is a Metzler matrix and has two real eigenvalues, say L and l. Moreover, L, being an eigenvalue of A, must satisfy the equation

$$L^2 - (trA)L + (detA) = 0$$

from which it follows that

$$2L\frac{\partial L}{\partial \beta} - \frac{\partial (trA)}{\partial \beta}L - (trA)\frac{\partial L}{\partial \beta} + \frac{\partial (detA)}{\partial \beta} = 0$$

But the trace of A does not depend on β , while $\partial(det A)/\partial\beta = -1$ so that (notice that 2L - trA = L - l)

$$(L-l)\frac{\partial L}{\partial \beta} = 1$$

Since L > l it follows that L is always increasing with β , i.e. β is always a desynchronizing factor.

4.2. Example 2 (competition). The most common model in competition theory is the Lotka-Volterra bilinear model

$$\dot{x}_1 = x_1(K_1 - x_1 - q_1 x_2)$$

$$\dot{x}_2 = x_2(K_2 - x_2 - q_2 x_1)$$

$$(7)$$

where x_1 and x_2 are the densities of two competing populations, K_1 and K_2 are their carrying capacities (i.e. their equilibria in the absence of competitors), and q_1 and q_2 are the so-called competition coefficients. Since model (7) can not have limit cycles (this follows immediately from Bendixson-Dulac Theorem ([15], [16])) its attractors are only equilibria. In particular, for $q_i < 1$, i = 1, 2, and

$$q_1 K_2 < K_1 < \frac{K_2}{q_2} \tag{8}$$

the model has a unique and globally stable equilibrium \overline{x} in the positive quadrant [17]. Under condition (8) the non-trivial isoclines of the model intersect at the positive equilibrium \overline{x} while the two trivial equilibria $(K_1,0)$ and $(0,K_2)$ are saddles, as shown in Figure 3. Thus for K_1 approaching q_1K_2 (left extreme of the range (8)) the stable equilibrium \overline{x} tends toward the trivial equilibrium on the x_2 axis, while for K_1 approaching K_2/q_2 (right extreme of the range (8)) the stable equilibrium \overline{x} tends toward the saddle point on the x_1 axis. Thus, the two extremes of the range (8) correspond to two transcritical bifurcations, so that K_1 first stabilizes and then destabilizes the equilibrium \overline{x} . If we assume that the two competing populations have the same tendency to migrate (h = 1/2) in the H matrix), then we can conclude from Theorem 3.2 that K_1 is first a synchronizing and then a desynchronizing factor. This means that in any network of connected regions a small increase of K_1

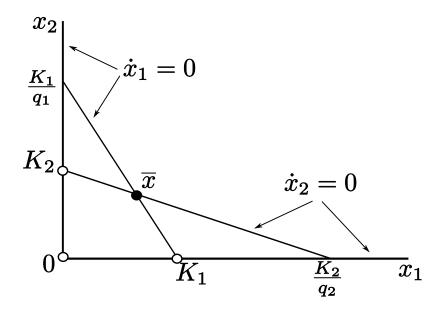


FIGURE 3. Non-trivial isoclines of model (7): \overline{x} is the unique globally stable equilibrium while the three other equilibria (open circles) are unstable.

accelerates[delays] the convergence of the entire network toward the synchronous stationary regime if K_1 is close to the left[right] extreme of the range (8).

4.3. Example 3 (harvesting). One of the basic questions in the context of natural resources management is to identify the impact of harvesting on the dynamics of exploited ecosystems. Perhaps the most interesting case is that of resource-consumer-predator systems in which the consumer and the top predator populations are harvested at costant effort. One example of this kind, is that of hares and lynx fur production in Northern Canada where the lynx is the main top predator of a complex three level food chain composed of plants, herbivores and carnivores ([18]). But many are also the examples of aquatic ecosystems like sardines-tuna and plankton-whales. The simpliest model in this context is the ditrophic food chain model proposed long ago by Rosenzweig and McArthur

$$\dot{x}_1 = x_1 \left(r \left(1 - \frac{x_1}{K} \right) - \frac{ax_2}{b + x_1} \right)$$

$$\dot{x}_2 = x_2 \left(e \frac{ax_2}{b + x_1} - (m_o + m_h) \right)$$
(9)

where x_1 and x_2 are prey and predator densities, r and K are net growth rate and carrying capacity of the prey, a and b are maximum predation rate and half saturation constant of a Holling-type II predator, e is predator efficiency, namely the number of predator new-born for each unit of predation flow, and $(m_o + m_h)$ is total predator mortality, i.e. the sum of basic mortality m_o and mortality due to harvesting m_h . Both prey and predator can migrate among neighboorhing patches and even if the migration rates of the two populations are not the same, they are both important so that the coupling profile can be assumed to be relatively balanced. Under these assumptions we can apply Theorem 3.2 and immediately conclude that, no matter how the structure of the network is, harvesting is [de]synchronizing if it is [de]stabilizing the equilibrium of model (9).

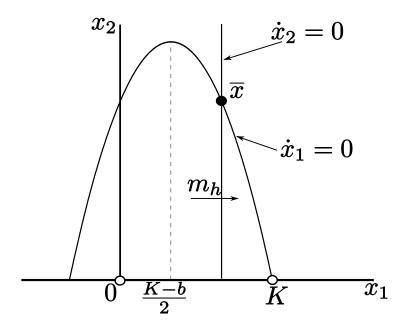


FIGURE 4. Non-trivial isoclines of model (9): \overline{x} is the unique globally stable equilibrium while the two other equilibria (open circles) are saddles.

But the stability properties of model (9) and the role played by harvesting can easily be established (see, for example, [19]). In fact, as shown in Figure 4, the non-trivial prey isocline $\dot{x}_1=0$ is a parabola intersecting the x_1 -axis at points -b and K, while the predator isocline $\dot{x}_2=0$ is a vertical straight line shifting to the right when the harvesting m_h is increased and intersecting the x_1 -axis at point $b(m_o+m_h)/(ea-m_o-m_h)$. Thus, there is a unique positive equilibrium \overline{x} if the vertical isocline intersects the parabola in the positive quadrant and the analysis of its Jacobian matrix shows that \overline{x} is unstable if the predator isocline is on the left of the vertex of the parabola and stable otherwise. Moreover, a more detailed analysis ([20]) allows one to check that the transition of \overline{x} through the vertex of the parabola is a supercritical Hopf bifutcation, while the collision of the equilibrium \overline{x} with the saddle (K,0) is a transcritical bifurcation. Thus, the harvesting effort m_h has first a stabilizing and then a destabilizing effect on the equilibrium \overline{x} in the range

$$\frac{K-b}{K+b}ea - m_o < m_h < \frac{K}{K+b}ea - m_o$$

and the conclusion is that in the same range harvesting is first synchronizing and then desynchronizing.

4.4. **Example 4 (mutualism).** Mutually beneficial interactions between members of different species play a central role in ecology ([21]). Here we consider the case of a spatially extended two-species obligate mutualism where both species can migrate through corridors connecting various patches. Each species has a phenotypic trait u that measures the rate at which commodities (i.e. a reward like nectar or a service like pollination) are provided to the partner and provision of commodities is assumed to be costly in terms of reproduction or survival. Since commodities provided by either species represent a limited resource for the partner species, there is intraspecific competition for commodities [22]. Thus, the model of each isolated patch is the following (see [23] and [24] for more details)

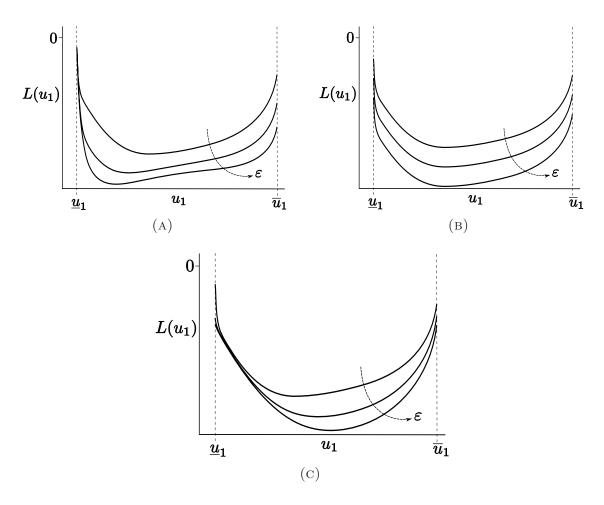


FIGURE 5. MSF's of model (10) in the range $[\underline{u}_1, \overline{u}_1]$ of the mutualistic trait of the first species for three different coupling profiles: (A) only species 1 migrates; (B) both species migrate at the same rate; (C) only species 2 migrates. Functions and parameters are fixed at the values used in [23], namely $r_i(u_i) = 0.1(u_i + u_i^2)$, i = 1, 2; $u_2 = 40$; $c_1 = 1$; $c_2 = 2$; $\alpha_1 = \alpha_2 = 0.035$ and the curves are plotted respectively for ε equal to 0, 200, 400. Note that all curves are first decreasing and then increasing with respect to u_1 , i.e. u_1 is first synchronizing and then desynchronizing.

$$\dot{x}_1 = x_1 \left(-r_1(u_1) - c_1 x_1 + u_2 x_2 (1 - \alpha_1 x_1) \right)
\dot{x}_2 = x_2 \left(-r_2(u_2) - c_2 x_2 + u_1 x_1 (1 - \alpha_2 x_2) \right)$$
(10)

where $u_i x_i$ is the probability per unit time that an individual of species $j \neq i$ receives a benefit from the mutualistic interaction, while the terms $(1 - \alpha_i x_i)$ and $-c_i x_i$ measure the detrimental effect of intraspecific competition for commodities provided by the partner species and for other resources. The mutualism being obligate, the intrinsic rate of increase -r(u) is negative and r(u) is increasing with u to reflect the cost of producing commodities. A standard analysis of model (10) shows that the extinction state $x_1 = x_2 = 0$ is always a locally stable equilibrium. Depending on the trait values u_1 and u_2 , there may also exist two positive equilibria, one being stable (node) and the other being unstable (saddle). The transition between the two cases (zero or two equilibria apart from the extinction state) is caused by a saddle-node bifurcation. Thus, both u_1 and u_2 are first stabilizing and then destabilizing the stable equilibrium \overline{x} corresponding to persistent mutualistic interactions. This implies through Theorem 3.2 that u_1 and u_2 are first accelerating

and then delaying the convergence to the synchronous permanent regime of the entire network of patches if the coupling is small and/or balanced.

In some important cases of mutualistic interactions, like those among insects and plants, the coupling can be quite large and mainly due to one of the two partner species. In such cases the conditions of Theorem 3.2 are not satisfied and some extra-work is needed to check if [de]stabilization implies [de]synchronization also for high and unbalanced couplings. Figure 5 shows a typical result obtained in this case for the particular system analyzed in [23]. In this figure \underline{u}_1 and \overline{u}_1 are the extremes of the range of existence of the stable permanent regime and the curves corresponding to $\varepsilon = 0$ show the dependence of the dominant eigenvalue of the Jacobian matrix $(\partial f/\partial x)_{\overline{x}}$ upon the parameter. Since all curves are first decreasing and then increasing, the figure clearly points out that in this case "[de]stabilization implies [de]synchronization" even if the coupling is large and unbalanced.

4.5. Example 5 (pest control). Pest control is a considerable problem not only in agriculture but also in forest management and conservation where insect pest outbreaks can have devastating consequences. In this context, the systematic use of insecticides is the most easily conceivable control action. A natural question concerning spatially extended forests, where insect can disperse at small rate, is to know if the use of insecticides has a synchronizing effect on the entire forest. This question can be easily answered through Theorem 3.2 by imagining that the forest is composed of many identical sites with insects migrating among neighboring sites. Many are the models that have been proposed for single sites ([25], [19], [26], [27], [28], [29], [30]) but spatially extended forests have never been studied through mathematical models although insect pest outbreaks have been remarked to be synchronous in many forests around the world ([31], [32]). Here we present a first simple study of the problem by assuming (see [19]) that each single isolated site is

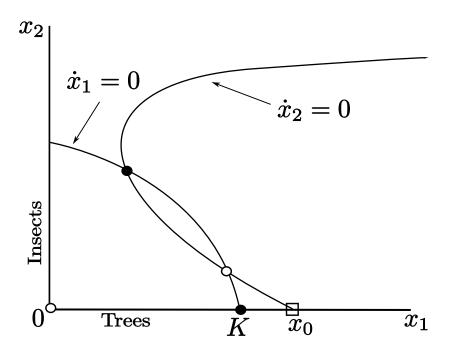


FIGURE 6. Qualitative sketch of non-trivial isoclinesof model (11) and corresponding four equilibria (open circles are unstable): $\overline{x} = (K, 0)$ is the stable pest free equilibrium.

described by

$$\dot{x}_1 = x_1 \left(r(1 - \frac{x_1}{K}) - a \frac{x_2}{b + x_1} \right)$$

$$\dot{x}_2 = x_2 \left(c \frac{x_1}{b + x_1} - d - e x_2 - \frac{z}{f + x_2} \right)$$
(11)

where x_1 and x_2 are trees and insects, r and K are net growth rate and carrying capacity of the trees, a is maximum insect consumption rate, b is half-saturation constant of insect functional response, c is the tree/insect conversion factor, d is basic insect mortality, e is insect intraspecific competition, z is predation pressure of insect enemies (assumed constant) and f is the half-saturation constant of their functional response, i.e. the density of the insects at which the damages produced by their enemies is half maximum. For suitable parameter values, system (11) has four equilibria, as qualitatively sketched in Figure 6. One of these equilibria, namely the pest free equilibrium $\overline{x} = (K, 0)$ is stable in the case shown in Figure 6, namely when $x_o > K$, where x_o is the intersection of the non-trivial isocline $\dot{x}_2 = 0$ with the x_1 axis. Trivial computations show that

$$x_o = b \frac{df + z}{cf - df - z}$$

so that we can immediately conclude that all factors increasing [decreasing] x_o are stabilizing [destabilizing] the pest free equilibrium at the local scale. Thus, increasing insectivores z (biological control) or increasing insect mortality d through the use of insecticides stabilizes the pest free equilibrium. Since, in general insect disperse at a small rate [33], we can conclude from Theorem 3.2 that the use of insecticides accelerates the convergence of any spatially extended forest toward the pest free stationary regime. Obviously, this simple but remarkable result might change if the model is modified in order to include some strategic phenomenon that is not considered in (11).

4.6. **Example 6 (electrical circuit).** Consider the electrical circuit in Figure 7 where x_1 is the current in the inductor and x_2 is the voltage on the non-linear resistor NL described by an istantaneous input-output characteristic function $i = \varphi(x_2)$. This and similar circuits are known as Van der Pol circuits when the characteristic function φ is a cubic polynomial of the kind

$$i = -Ax_2 + Bx_2^3$$

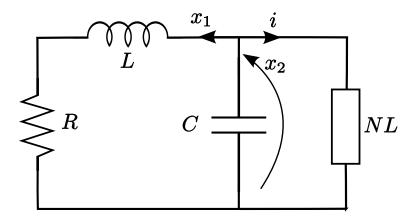


FIGURE 7. Electrical circuit known as Van der Pol circuit when the nonlinear resistor NL has a cubic characteristic.

In such a case, the system is described by

$$\dot{x}_1 = -\frac{R}{L}x_1 + \frac{1}{L}x_2$$

$$\dot{x}_2 = -\frac{1}{C}x_1 + \frac{A}{C}x_2 - \frac{B}{C}x_2^3$$
(12)

and it is very easy to show that the circuit oscillates on a stable limit cycle if R < AL/C, (in such conditions the circuit is called Van der Pol oscillator) while for

$$A\frac{L}{C} < R < \frac{1}{A} \tag{13}$$

the circuit has a unique attractor, namely the equilibrium $\overline{x} = (0,0)$. More precisely, for R = AL/C system (12) has a supercritical Hopf bifurcation. Thus, the resistance R is first a stabilizing and then a destabilizing factor in the range (13).

The synchrony of networks composed of identical Van der Pol oscillators has been studied extensively in the past (see, for example, [34] and [35] for early contributions), in particular in the case of weak coupling. The results in that context are rather complex, but if we limit the analysis to the range (13) they become very simple. In fact, under the assumption of weak coupling, from Theorem 3.2 we can immediately derive that the resistance R is a synchronizing[desynchronizing] factor for any network of identical Van der Pol circuits close to the left[right] extreme of range (13).

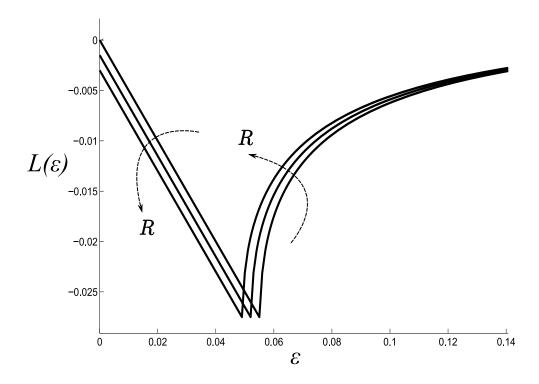


FIGURE 8. If the coupling profile is unbalanced, the resistance R of the Van der Pol circuit is not a synchronizing factor at high coupling strengths. The graph represent the MSF of model (12) for L=100, C=10, A=0.04, B=0.18, h=1, and for R=0.4,0.7 and 1.

By constrast, for sufficiently high coupling strengths the result is not guaranteed if the coupling profile is unbalanced as shown in Figure 8.

5. Concluding remarks. A general class of networks composed of identical dynamical systems has been considered in this paper with the aim of establishing relationships between local dynamics and network synchronization. The first result (Theorem 3.1) is that stable equilibria of the local dynamics correspond to stable stationary synchronous regimes of the entire network if the coupling is balanced, i.e. if all state variables participate with the same strength in forming the interactions among the systems. By contrast, the stationary synchronous regime can be unstable (Turing instability [11]) if the coupling is sufficiently large and unbalanced. The second result (Theorem 3.2) is that [de]stabilizing factors at local scale are [de]synchronizing at global scale for weak and/or balanced couplings, while for sufficiently high and unbalanced couplings stabilizing[destabilizing] factors can be desynchronizing[synchronizing]. Although these or similar results are valid for any kind of synchronous regime, they have been discussed only with reference to stationary synchronous regimes, because the cases of periodic, quasi-periodic, and chaotic regimes are technically quite different and will be described elsewhere.

Besides being conceptually important, our results can also be very useful, as shown in the section devoted to a series of examples, because many simple prototypical models in biology and engineering are already well understood, while almost nothing is known on the synchrony of networks composed of these models. But the same results can also be used to establish, with almost no effort, conclusions that would be difficult to derive through experimental studies. For example, in a recent paper [36] Trzcinski at al. describe a rather complex experimental set-up conerning a small protist, *Bodo*, that inhabites pitcher plant leaves, and occupies a central place in the food web (feeding on bacteria and being predated by mosquito larvae). Two are the conclusions of that study, namely *i*) *Bodo* populations with higher maximum rate of increase are less stable and *ii*) they give rise to metapopulations which are less synchronous. Obviously, in view of Theorem 3.2, the second conclusion is just a consequence of the first one.

The results presented in this paper can certainly be extended in various directions. In particular, networks of identical discrete-time dynamical systems, as well as distributed parameter systems described by PDE models, should enjoy the same properties pointed out in Theorem 3.1 and 3.2. Less obvious should be the extensions to networks in which the interactions among the systems are asymmetric and/or time-varying (periodic or aperiodic) like in ecological systems where migration of various species can occur only in specific seasons or during rare and random environmental events. Finally, extensions to cases in which migration is an active process associated to various kinds of risk (including death) are worth to be considered but certainly not easy.

Acknowledgments. Thanks are due to F.Dercole and C.Piccardi for constructive criticisms on a first draft of the paper.

REFERENCES

- [1] S. Boccaletti, V. Latora, Y. Moreno, M. Chavez and D. U. Hwang *Complex networks: Structure and dynamics*, Physics Reports, **424** (2006), 175–308.
- [2] A. Pikovsky, M. Rosenblum and J. Kurths, "Synchronization: A Universal Concept in Non-linear Science," Cambridge University Press, Cambridge, 2001.
- [3] L. M. Pecora and T. L. Carrol, Master stability functions for synchronized coupled systems, Physical Review Letters, 80 (1998), 2109–2112.
- [4] V. N. Belykh, I. Belykh and M. Hasler, Connection graph stability method for synchronized coupled chaotic systems, Physica D, 195 (2004), 159–187.

- [5] D. J. D. Earn, S. A. Levin and P. Rohani, Coherence and conservation, Science, 290 (2000), 1360–1364.
- [6] V. A. A. Jansen and A. L. Lloyd, Local stability analysis of spatially homogeneous solutions of multi-patch systems, Journal of Mathematical Biology, 41 (2000), 232–252.
- [7] R. M. Hillary and M. A. Bees, Synchrony and chaos in patchy ecosystems, Bulletin of Mathematical Biology, **66** (2004), 1909–1931.
- [8] D. J. D. Earn and S. A. Levin, *Global asymptotic coherence in discrete dynamical systems*, Proceedings of the National Academy of Sciences of the USA, **103** (2006), 3968–3971.
- [9] C. W. Wu, "Synchronization in Complex Networks of Nonlinear Dynamical Systems," World Scientific, Singapore, 2007.
- [10] K. Ramasubramanian and M. S. Sriram, A comparative study of computation of Lyapunov spectra with different algorithms, Physica D, 139 (2000), 72–86.
- [11] A. M. Turing, *The chemical basis of morphogenesis*, Philosophical Transactions of the Royal Society of London. Series B, Biological Sciences, **237** (1952), 37–72.
- [12] S. Ruan, Turing instability and travelling waves in diffusive plankton models with delayed nutrient recycling, Journal of Applied Mathematics, 61 (1998), 15–32.
- [13] J. D. Murray, "Mathematical Biology," Springer, Berlin, 1989.
- [14] M. C Cross and P. C. Hohenberg, Pattern formulation outside of equilibrium, Review of Modern Physics, 65 (1993), 851–1113.
- [15] I. Bendixson, Sur les courbes definies par des equations differentielles, Acta Mathematica, 24 (1901), 1–88.
- [16] H. Dulac, Recherches des cycles limites, Comptes Rendus de l'Academie des Sciences, Serie I. Mathematique, 204 (1937), 1703–1706.
- [17] Y. Takeuchi, Diffusion-mediated persistence in two-species competition Lotka-Volterra model, Mathematical Biosciences, 95 (1989), 65–83.
- [18] A. A. King and W. M. Schaffer, The geometry of a population cycle: A mechanistic model of the snow-shoe hare cycle, Ecology, 82 (2001), 814–830.
- [19] S. Muratori and S. Rinaldi, Chatastrophic bifurcations in a second order dynamical system with application to acid rain and forest collapse, Applied Mathematical Modelling, 13 (1989), 674–681.
- [20] Yu. A. Kuznetsov, "Elements of Applied Bifurcation Theory," Springer-Verlag, New York, 2004.
- [21] D. H. Boucher, S. James and K. H. Keeler, *The ecology of mutualism*, Revision Ecology Systems, **13** (1982), 315–347.
- [22] J. F. Addicott, Competition in mutualistic systems, in "The Biology of Mutualism" (ed. D.H.Boucher), (1985), 217–247.
- [23] R. Ferriere, J. L. Bronstein, S. Rinaldi, R. Law and M. Gauduchon, Cheating and the evolutionary stability of mutualism, Proceedings of the Royal Society, London, B, 269 (2002), 773–780.
- [24] F. Dercole, Border collision bifurcations in the evolution of mutualistic interactions, International Journal of Bifurcation and Chaos, 15 (2005), 2179–2190.
- [25] D. Ludwig, D. D. Jones and C. S. Holling, Qualitative analysis of insect outbreaks systems: The spruce budworm and forest, Journal of Animal Ecology, 47 (1978), 315–322.
- [26] M. Y. Antonovsky, Yu. A. Kuznetsov, R. A Fleming and W. C. Clark, Forest-pest interaction dynamics: The simplest mathematical models, Theoretical Population Biology, 37 (1990), 343–367.
- [27] S. Rinaldi and S. Muratori, *Limit cycles in slow-fast forest pest models*, Theoretical Population Biology, **41** (1992), 26–43.
- [28] L. R. Ginzburg and D. E. Taneyhill, Population cycles of forest Lepidoptera a mathernal effect hypothesis, Journal of Animal Ecology, 63 (1994), 79–92.
- [29] S. H. Strogatz, "Nonlinear Dynamics and Chaos," Addison Wesley, Reading, 1994.
- [30] A. Gragnani, M. Gatto and S. Rinaldi, Acidic deposition, plant pests, and the fate of forest ecosystems, Theoretical Population Biology, 54 (1998), 257–269.
- [31] D. A. Barbour, Synchronous fluctuations in spatially separated populations of cyclic forest insect, in "Population Dynamics of Forest Insect" (eds. A.D. Watt, S.R. Leather, M.D. Unter and N.A. Kidd), Intercept Press, (1990), 339–346.
- [32] D. M. Johnson, A. M. Liebhold, O. N. Bjornstad and M. L. McManus, Cicrumpolar variation in periodicity and synchrony among gypsy moth populations, Journal of Animal Ecology, 74 (1998), 882–892.

- [33] P. J. den Boer, Density limits and survival of local populations in 64 carabid species with different power of dispersal, Journal of Evolutionary Biology, 3 (1990), 19–48.
- T. Suezaki and S. Mori, Mutual synchronization of two oscillators, Transactions of IECE, **48** (1965), 1551–1557.
- H. Kimura and K. Mano, Some properties of mutually synchronized oscillators coupled by resistance, Transactions of IECE, 48 (1965), 1647–1656.
- [36] M. K. Trzcinski, S. J. Walde and P. D. Taylor, Spatial variation in population growth rate and community structure affects local and regional dynamics, Journal of Animal Ecology, 77 (2008), 1153-1161.

Received October 1,2009; Accepted December 23, 2009

E-mail address: rinaldi@elet.polimi.it